# Bimekizumab efficacy and safety through 5 years in patients with moderate to severe plaque psoriasis in the US and Canada

Andrew Blauvelt,<sup>1</sup> Saakshi Khattri,<sup>2</sup> Phoebe Rich,<sup>3</sup> Ronald Vender,<sup>4</sup> Kenneth B. Gordon,<sup>5</sup> Balint Szilagyi,<sup>6</sup> Heather Herr,<sup>7</sup> Bertram Knapp,<sup>6</sup> Delphine Deherder,<sup>8</sup> Sarah Kavanagh,<sup>9</sup> Kim Papp<sup>10,11</sup>

<sup>1</sup>Blauvelt Consulting, LLC, Annapolis, MD, USA; <sup>2</sup>The Mount Sinai Hospital, New York, NY, USA; <sup>3</sup>Oregon Dermatology, Medical College of Wisconsin, Milwaukee, WI, USA; <sup>4</sup>Dermatrials Research Inc., Hamilton, ON, Canada; <sup>5</sup>Oregon Dermatology, Medical College of Wisconsin, Milwaukee, WI, USA; <sup>6</sup>UCB, Monheim am Rhein, Germany; <sup>7</sup>UCB, Smyrna, GA, USA; <sup>8</sup>UCB, Braine-L'Alleud, Belgium; 9UCB, Morrisville, NC, USA; 10Probity Medical Research and Alliance Clinical Trials, Waterloo, ON, Canada; 11Division of Dermatology, Temerty Faculty of Medicine, University of Toronto, Toronto, ON, Canada.

**C)** IGA 0/1

## **Objective**

To evaluate the long-term efficacy and safety of bimekizumab (BKZ) treatment through 5 years in patients with moderate to severe plaque psoriasis from the US

## Background

- Given the chronic nature of psoriasis, and the loss of response observed with biologic therapies over time, it is crucial to establish the long-term efficacy and safety of biologic
- Treatment with BKZ, a monoclonal IgG1 antibody that inhibits interleukin (IL)-17F in addition to IL-17A, has previously demonstrated maintenance of high response rates through 4 years in patients with moderate to severe plaque psoriasis.<sup>2,3</sup>

#### Methods

- US/Canadian patients who completed the 52-week BE VIVID and 56-week BE SURE and BE READY phase 3 trials, and the 144-week BE BRIGHT open-label extension (OLE; 4 years' total treatment), could enter a second 48-week OLE (OLE2; Figure 1).4-7
- Patients entered the BE BRIGHT OLE2 with or without a treatment break, since some patients had completed the study before it was extended. Only patients who were randomized to BKZ at baseline and received BKZ continuously into OLE2, without a treatment break, were included in this analysis. All included patients received BKZ every 8 weeks (Q8W) on OLE2 entry (Figure 1).
- Efficacy data and treatment-emergent adverse events (TEAEs; incidence/100 patient-years [PY]) are reported over 5 years of BKZ treatment (to OLE2 Week 48; 244 or 248 weeks'
- Data are reported in patients irrespective of dose (BKZ Total) and in patients who received BKZ 320 mg every 4 weeks (Q4W) to Week 16 then Q8W thereafter (BKZ Q4W/ Q8W; the approved dosing regimen for most patients with psoriasis).8
- Patients discontinuing treatment due to lack of efficacy or treatment-related adverse events were considered non-responders; multiple imputation was used for other missing data (modified non-responder imputation [mNRI])

### Results

#### Baseline characteristics

- Of the 153 US/Canadian patients analyzed, 52 patients received BKZ Q4W/Q8W.
- Baseline characteristics are shown in Table 1

#### Efficacy

- At Year 1 (Week 52) and Year 5 (Week 244), respectively, 92.8% and 84.9% of BKZ Total patients achieved 90% improvement in Psoriasis Area and Severity Index (PASI 90); among the BKZ Q4W/Q8W subset, 96.2% and 88.5% of patients achieved PASI 90 (Figure 2A).
- At Year 1 and Year 5, respectively, 75.2% and 67.7% of BKZ Total patients achieved 100% improvement in Psoriasis Area and Severity Index (PASI 100); among the BKZ Q4W/Q8W subset, 78.8% and 76.9% of patients achieved PASI 100 (Figure 2B).
- Investigator's Global Assessment (IGA) 0/1 achievement rates followed a similar trend to that of PASI 90; Dermatology Life Quality Index (DLQI) 0/1 achievement rates were similar at Year 1 and Year 5 for BKZ Total patients, but were numerically higher for BKZ Q4W/Q8W patients at Year 5 versus Year 1 (Figures 2C–D).

- Over 5 years, serious TEAEs (3.6/100 PY) and discontinuations due to TEAEs (0.3/100 PY) were low; no deaths occurred. The most common TEAEs were nasopharyngitis (9.7/100 PY), oral candidiasis (7.6/100 PY), and coronavirus infection (6.1/100 PY), in line with BKZ's known safety profile (Table 2).9
- The vast majority (99.3%) of oral candidiasis events were mild to moderate; none led to discontinuation.
- BKZ Q4W/Q8W safety data were generally similar to BKZ Total data, although the patient group was small, so results should be interpreted with caution (Table 2).

## Conclusions

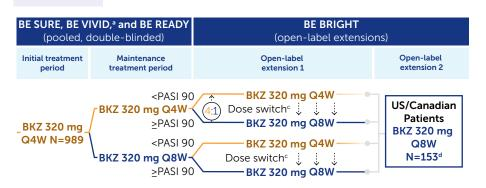
Bimekizumab demonstrated high rates of clinical and health-related quality of life responses, which were highly durable to Year 5, in patients from the US and Canada with moderate to severe plague psoriasis.

Bimekizumab was well-tolerated in this patient subgroup, with no unexpected

### Summary High clinical and health-related quality of life responses to bimekizumab were maintained through 5 years in patients from the US and Canada with moderate to severe plaque psoriasis ■ BKZ Total (N=153) ■ BKZ Q4W/Q8W (N=52)

safety findings

## BE BRIGHT study design





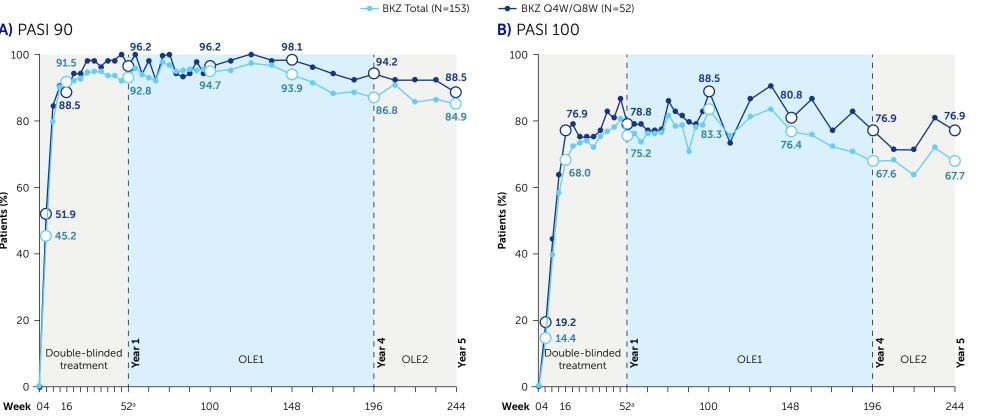
[a] BE VIVID did not include an option for Q8W dosing of BKZ during the maintenance period; [b] BE VIVID lasted 52 weeks and BE SURE and BE READY lasted 56 weeks; [c] All patients were re-assigned to BKZ Q8W at Week 100/104 (OLE Week 48) or the next scheduled visit via protocol amendment: Idl 46 patients had a treatment break and are not included in this analysis

#### Baseline characteristics

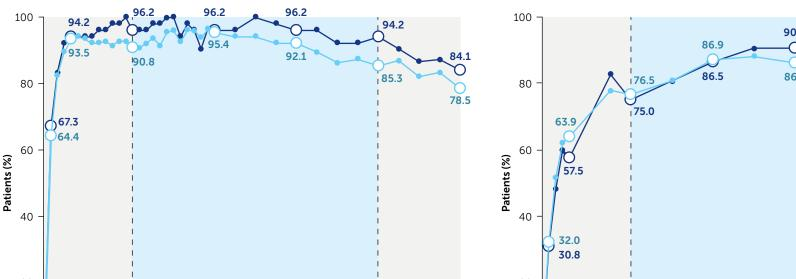
	BKZ Total N=153	BKZ Q4W/Q8W N=52
Age (years), mean (SD)	45.7 (13.6)	46.8 (15.5)
Sex, male, n (%)	102 (66.7)	35 (67.3)
Racial group, white, n (%)	124 (81.0)	44 (84.6)
Weight <sup>a</sup> (kg), mean (SD)	93.9 (22.6)	90.4 (21.3)
BMI <sup>a</sup> (kg/m <sup>2</sup> ), mean (SD)	31.7 (7.0)	30.4 (6.3)
Duration of psoriasis (years), mean (SD)	19.0 (13.8)	18.9 (14.0)
PASI, mean (SD)	19.7 (6.8)	18.4 (5.8)
BSA (%), mean (SD)	24.4 (14.6)	20.1 (10.7)
<b>IGA</b> , n (%)	i	
3: moderate	104 (68.0)	38 (73.1)
4: severe	49 (32.0)	14 (26.9)
DLQI total, mean (SD)	10.5 (6.0)	11.1 (5.8)
Any prior systemic therapy, n (%)	100 (65.4)	31 (59.6)
Any prior biologic therapy, n (%)	47 (30.7)	11 (21.2)
anti-TNF	24 (15.7)	7 (13.5)
anti-IL-17	18 (11.8)	4 (7.7)
anti-IL-23	4 (2.6)	0
anti-IL-12/23	8 (5.2)	1 (1.9)

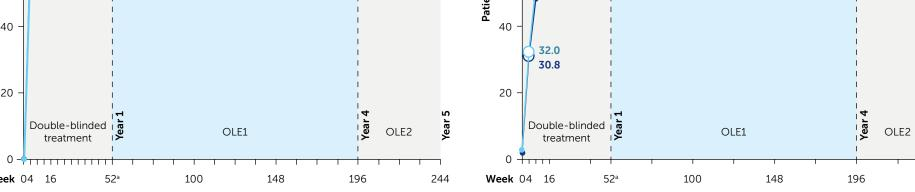
[a] The mean weight of US/Canadian patients in OLE2 was numerically higher than the global BE BRIGHT population (mean

## Efficacy outcomes through 5 years (mNRI)



**D)** DLQI 0/1





s, Week 56 data were not included. In the oint representing Week 48 in BE SURE and BE READY and Week 52 in BE VIVID, due to a lack of common timepoints at which DLQI was assessed

## Rates of TEAEs through 5 years

EAIR/100 PY (95% CI)	BKZ Total N=153 757 PY <sup>a</sup>	BKZ Q4W/Q8W N=52 259 PY <sup>b</sup>
TEAE summary		
Any TEAE	171.4 (145.0, 201.2)	199.3 (147.9, 262.7)
Serious TEAEs	3.6 (2.3, 5.3)	2.0 (0.7, 4.8)
Discontinuation due to TEAEs in OLE2	0.3 (0.0, 1.0)	0.4 (0.0, 2.2)
Severe TEAEs	4.0 (2.7, 5.8)	3.2 (1.4, 6.4)
TEAEs leading to death in OLE2	0	0
Most common TEAEs		
Nasopharyngitis	9.7 (7.3, 12.7)	9.5 (5.6, 15.0)
Oral candidiasis	7.6 (5.5, 10.2)	9.4 (5.6, 14.9)
Coronavirus infection	6.1 (4.4, 8.2)	5.3 (2.8, 9.1)
Upper respiratory tract infection	5.8 (4.0, 8.0)	6.8 (3.7, 11.3)
TEAEs of interest		
Serious infections	1.2 (0.6, 2.3)	0.8 (0.1, 2.9)
Active tuberculosis	0	0
Fungal infections	9.4 (7.0, 12.3)	10.9 (6.7, 16.8)
Candida infections	7.6 (5.5, 10.2)	9.5 (5.6, 14.9)
Oral candidiasis	7.6 (5.5, 10.2)	9.4 (5.6, 14.9)
Definite or probable adjudicated IBD	0.1 (0.0, 0.7)	0
Adjudicated MACE	0.8 (0.3, 1.8)	0.4 (0.0, 2.2)
Malignancies	0.7 (0.2, 1.6)	0.8 (0.1, 2.9)

OLE: open-label extension; OLE2: second open-label extension; OLE2: second open-label extension; PASI: Psoriasis Area and Severity Index; PASI 100: 100% improvement from baseline in Psoriasis Area and Severity Index; PASI 90: ≥90% improvement from baseline in Psoriasis Area and Severity Index; PASI 100: 100% improvement from baseline in Psoriasis Area and Severity Index; PASI 100: 100% improvement from baseline in Psoriasis Area and Severity Index; PASI 100: 100% improvement from baseline in Psoriasis Area and Severity Index; PASI 100: 100% improvement from baseline in Psoriasis Area and Severity Index; PASI 100: 100% improvement from baseline in Psoriasis Area and Severity Index; PASI 100: 100% improvement from baseline in Psoriasis Area and Severity Index; PASI 100: 100% improvement from baseline in Psoriasis Area and Severity Index; PASI 100: 100% improvement from baseline in Psoriasis Area and Severity Index; PASI 100: 100% improvement from baseline in Psoriasis Area and Severity Index; PASI 100: 100% improvement from baseline in Psoriasis Area and Severity Index; PASI 100: 100% improvement from baseline in Psoriasis Area and Severity Index; PASI 100: 100% improvement from baseline in Psoriasis Area and Severity Index; PASI 100: 100% improvement from baseline in Psoriasis Area and Severity Index; PASI 100: 100% improvement from baseline in Psoriasis Area and Severity Index; PASI 100: 100% improvement from baseline in Psoriasis Area and Severity Index; PASI 100: 100% improvement from baseline in Psoriasis Area and Severity Index; PASI 100: 100% improvement from baseline in Psoriasis Area and Severity Index; PASI 100: 100% improvement from baseline in Psoriasis Area and Severity Index; PASI 100: 100% improvement from baseline in Psoriasis Area and Severity Index; PASI 100: 100% improvement from baseline in Psoriasis Area and Severity Index; PASI 100: 100% improvement from baseline in Psoriasis Area and Severity Index; PASI 100: 100% improvement from baseline in Psoriasis Area and Severity Index; PASI 100: 100

References: "Warren RB et al. J Invest Dermatol 2015;135:2632-2640; Academs R et al. Front Immunol 2020;11:1894; Thaçi D et al. Prosented at EADV 2024, P3281; "Reich K et al. Lancet 2021;397:475-86 (NCT03410992); Torober B et al. Br J Dermatol 2023;188:749-59 (NCT03598790); Spood and Drug Additional Program of Control Bimekizumab Prescribing Information, 2023. Available at: https://www.accession.org.org.com/ributions to study-org.com/ributions t Boehringer Ingelheim, Bristol Myers Squibb, Celltrion, Corvus, Dermavant, Eli Lilly and Company, Galderma, GlaxoSmithKline, Immunovant, Incyte, IQVIA, Johnson & Johnson, Leo, Lipidio, Merck, Novartis, Oruka, Paragon, Pfizer, Regeneron, Sanofi, Spherix Global Insights, Sun Pharma, Syncona, Takeda, UCB, and Union; acted as a clinical study investigator (institution has received clinical study funds) for AbbVie, Acelyrin, Almirall, Alumis, Amgen, Arcutis, Boehringer Ingelheim, Bristol-Myers Squibb, Dermavant, Eli Lilly and Company, Galderma, Incyte, Johnson & Johnson, Leo, Merck, Novartis, Pfizer, Regeneron, Sanofi, Sun Pharma, Takeda, and UCB; and owns stock in Lipidio and Oruka. **SKh:** Received research grants from AbbVie, Acelyrin, Bristol Myers Squibb, and Incyte; consulting/advisory boards and speakers bureau for Bristol Myers Squibb, Dermavant, Eli Lilly and Company, Johnson & Johnson, Sun Pharma, Regeneron, and UCB. **PR:** Principal investigator/clinical trials for AbbVie, Alumis, Amgen, Arcutis, Bausch Health/Valeant, Boehringer Ingelheim, Bristol Myers Squibb, Celltrion, Dermavant, Dermava DiCE Therapeutics, Eli Lilly and Company, Galderma, Incyte, Johnson & Johnson, LEO Pharma, Meiji Seika Pharma, Nimbus Therapeutics, Novartis, Pfizer, Sandoz, Sanofi-Aventis/Genzyme, Sun Pharma, Takeda, UCB, and Zai Lab. **KBG**: Received consulting fees from AbbVie, Almirall, Amgen, Boehringer Ingelheim, Bristol Myers Squibb, Celgene, Dermira, Eli Lilly and Company, Johnson & Johnson, Novartis, Pfizer, Sun Pharma, Takeda, UCB, and Zai Lab. **KBG**: Received consulting fees from AbbVie, Bristol Myers Squibb, Celgene, Eli Lilly and Company, Johnson & Johnson, Novartis, Pfizer, Sun Pharma, Takeda, UCB, and UCB; research support from AbbVie, Bristol Myers Squibb, Celgene, Eli Lilly and Company, Johnson & Johnson, Novartis, Pfizer, Sun Pharma, Takeda, UCB, and UCB; research support from AbbVie, Bristol Myers Squibb, Celgene, Eli Lilly and Company, Johnson & Johnson, Novartis, Pfizer, Sun Pharma, Takeda, UCB, and UCB; research support from AbbVie, Bristol Myers Squibb, Celgene, Eli Lilly and Company, Johnson & Johnson, Novartis, Pfizer, Sun Pharma, Takeda, UCB, and UCB; research support from AbbVie, Bristol Myers Squibb, Celgene, Eli Lilly and Company, Johnson & Johnson, Novartis, Pfizer, Sun Pharma, Neiji Seika Phar PharPoint Research, Summit Analytical, Therini Bio, Tonix Pharmaceuticals, Tornado Therapeutics, UCB, Whitsell Innovations, Worldwide Clinical Trials, and Zosano Pharma. KP: Received honoraria and/or grants from AbbVie, Acelyrin, Akros, Alumis, Amgen, Arcutis, Bausch Health/Valeant, Boehringer Ingelheim, Bristol Myers Squibb, Can-Fite Biopharma, Celtrion, Concert Pharmaceuticals, Dermavant, Dermira, DicE Therapeutics, Eli Lilly and Company, Evelo Biosciences, Forbion, Galderma, Horizon Therapeutics, Incyte, Johnson & Johnson, Kymab, Kyowa Hakko Kirin, LEO Pharma, Meiji Seika Pharma, Mitsubishi Pharma, Mitsubishi Pharma, Nimbus Therapeutics, Novartis, Pfizer, Reistone, Sandoz, Sanofi-Aventis/Genzyme, Sun Pharmaceuticals, UCB, and Zai Lab. Acknowledgments: These studies were funded by UCB. We would like to thank the patients and their caregivers in addition to all the investigators and their teams who contributed to these studies. The authors acknowledge Inés Dueñas Pousa, UCB, Madrid, Spain, for publication coordination, and Alexa Holland, MSc, Costello Medical, UK for medical writing support and editorial assistance. All costs associated with development of this presentation were funded by UCB.

To receive a copy of this poster, scan the QR code. Link expiration:

0.3 (0.0, 1.0)

0.1 (0.0, 0.7)

1.1 (0.5, 2.2)

0.4 (0.1, 1.2)

2.1 (1.2, 3.5)



0.4 (0.0, 2.2)

0.4 (0.0, 2.2)

3.4 (1.5, 6.8)

**Excluding NMSC** 

Adjudicated SIB

ALT or AST >3x ULN

ALT or AST >5x ULN°

Serious hypersensitivity reactions

Neutropenia